

WEEKLY NEW BRUNSWICK INFLUENZA REPORT

Reporting period: June 16 to June 29 2013 (weeks 25 & 26)

Summary: Influenza activity has returned to typical inter-seasonal levels in New Brunswick

New Brunswick:

- There have been 2 positive influenza detections during weeks 25 & 26, both were influenza B.
- The ILI consultation rate was low and was within the expected range for this time of year.
- No new influenza or ILI outbreaks were reported.

Canada:

- Influenza activity in Canada continued to decline with only 1 region reporting localized activity during this 2-week period.
- 23 laboratory detections of influenza were reported, proportion of positive tests was 0.8% in week 25 and 0.7% in week 26.
- The ILI consultation rate has been fairly stable over the past 12 weeks and has been above the expected level for the past 9 weeks. 1 new influenza outbreak was reported in a long-term care facility in week 26.

International:

- <u>Human infection with Avian Influenza:</u> As of July 8 2013, the WHO reported a total of 133 laboratory-confirmed cases of human infection with an avian influenza A (H7N9) virus in China including 43 deaths. Disease onset was between 19 February and 21 May 2013. There is no evidence of sustained human-to-human transmission. Contacts of confirmed cases are being closely monitored. Investigations into possible sources of infection and reservoirs of the virus are ongoing.
- <u>MERS-CoV</u>: Since April 2012, 80 laboratory-confirmed cases have been reported from Saudi Arabia, Qatar, Jordan, United Arab Emirates, United Kingdom, France, Germany, Tunisia and Italy. Among the 80 cases, 44 were fatal. Onset of illness was between April 2012 and June 2013.
- <u>United States</u>: Eight new human infections with an influenza A (H3N2) variant virus (H3N2v) were reported in Indiana, bringing the total number of H3N2v cases reported in the United States this summer to 12. No human-to-human transmission has been identified.

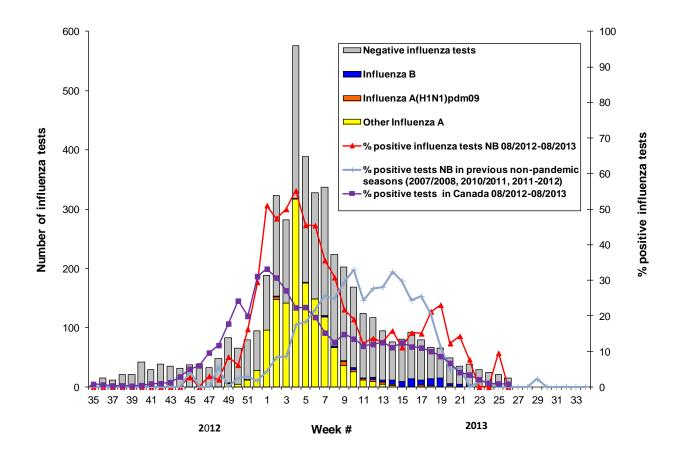
<u>Note:</u> While influenza surveillance continues to be monitored weekly at provincial and national levels, reporting will occur on a biweekly basis during the summer season.

1) Influenza Laboratory Data¹

- Influenza activity has returned to inter-seasonal levels.
- Two influenza detections were reported during that period.
- Since the beginning of the season, 1488 positive influenza detections have been reported, 38 influenza A (H1N1)pdm09, 450 influenza A (H3) viruses, 902 influenza A (unsubtyped) and 98 influenza B.

¹ Surveillance specimens are submitted by recruited New Brunswick Sentinel Practitioner Influenza Network (NB SPIN) practitioners, which are comprised of 8 sites in Emergency Rooms, 5 sites in Family Practice, 3 sites in First Nations communities, 1 site in a Nursing Home, 3 sites in Universities and 8 sites in Community Health Centers. Diagnostic specimens are submitted by physicians in the community/hospital setting. Influenza laboratory data is comprised of results from surveillance and diagnostic specimens. All laboratory specimens are tested using a real-time PCR assay, which is a rapid detection method designed for detection of all known variants of influenza A and B. All laboratory-confirmed cases are reported for the week when laboratory confirmation was received.

<u>Graph 1</u>: Number and percent of positive influenza specimens in New Brunswick, by week, up to June 29, 2013 (data source: G. Dumont lab results)



| Region | Reporting period: Jun./16/2013–Jun./29/2013 | | | | | | Cumulative: (2012/2013 season) Aug./26/2012 –Jun./29/2013 | | | | | Cumulative: (2011/2012 season) Aug./28/2011 – Aug./25/2012 | | | | | |
|----------|--|-------|-------|-----------------|----------------|---|--|-------|-------|-----------------|----------------|---|-------|-------------------------|-----------------|-----|-------|
| | | А | | | | В | | A B | | | | | А | | В | | |
| | Activity level ² | A(H1) | A(H3) | (H1N1) pdm09 | unsubt yped | | Total | A(H1) | A(H3) | (H1N1) pdm09 | unsubt yped | | Total | Non- (H1N1) pdm09 | (H1N1) pdm09 | | Total |
| Region 1 | No activity | 0 | 0 | 0 | 0 | 0 | 0 | 0 | 156 | 13 | 371 | 18 | 558 | 24 | 17 | 206 | 247 |
| Region 2 | No activity | 0 | 0 | 0 | 0 | 0 | 0 | 0 | 52 | 3 | 159 | 8 | 222 | 1 | 2 | 18 | 21 |
| Region 3 | No activity | 0 | 0 | 0 | 0 | 0 | 0 | 0 | 27 | 9 | 58 | 1 | 95 | 1 | 0 | 3 | 4 |
| Region 4 | No activity | 0 | 0 | 0 | 0 | 0 | 0 | 0 | 34 | 5 | 134 | 3 | 176 | 2 | 9 | 2 | 13 |
| Region 5 | No activity | 0 | 0 | 0 | 0 | 0 | 0 | 0 | 11 | 1 | 9 | 7 | 28 | 0 | 2 | 4 | 6 |
| Region 6 | Sporadic | 0 | 0 | 0 | 0 | 2 | 2 | 0 | 137 | 5 | 115 | 50 | 307 | 1 | 6 | 16 | 23 |
| Region 7 | No activity | 0 | 0 | 0 | 0 | 0 | 0 | 0 | 33 | 2 | 56 | 11 | 102 | 1 | 1 | 12 | 14 |
| Total NB | | 0 | 0 | 0 | 0 | 2 | 2 | 0 | 450 | 38 | 902 | 98 | 1488 | 30 | 37 | 261 | 328 |

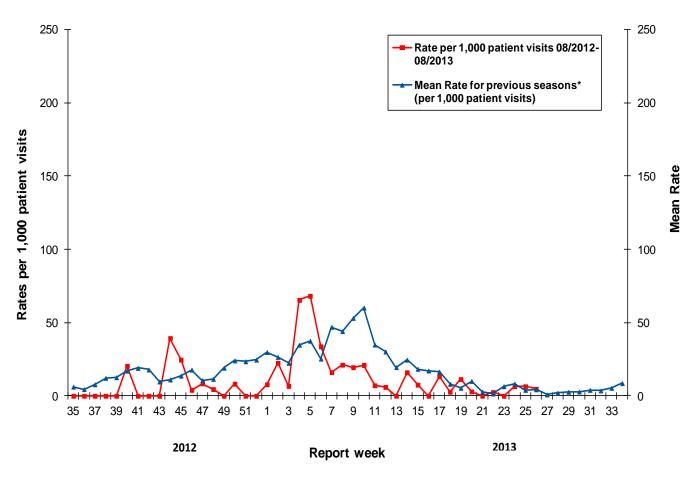
Table 1: Positive influenza test results by Health Region in New Brunswick up to June 29, 2013 (data source: G. Dumont lab results)

² Influenza activity level definition is available on the PHAC FluWatch website: <u>http://www.phac-aspc.gc.ca/fluwatch/12-13/def12-13-eng.php</u>

2) ILI Consultation Rates³

- During weeks 25 & 26, the ILI consultation rate was 6.5 and 4.8 consultations per 1,000 patient visits, respectively, and was within the expected levels for this time of year.
- During weeks 25 & 26, the sentinel response rate was 30% in both weeks, for both the FluWatch sentinel
 physicians and the NB SPIN practitioners.

<u>Graph 2</u>: ILI Consultation Rates in New Brunswick, by report week, season 2012/13 compared to previous seasons*



* The mean rate was based on data from the 1996/97 to 2011/2012 seasons and excludes the Pandemic season (2009-2010).

³ A total of 38 practitioner sites (20 FluWatch sentinel physicians and 18 NB SPIN sites) are recruited this season to report the number of ILI patients and total patient consultations one day during a reporting week.

3) ILI and Laboratory-Confirmed Outbreak Data

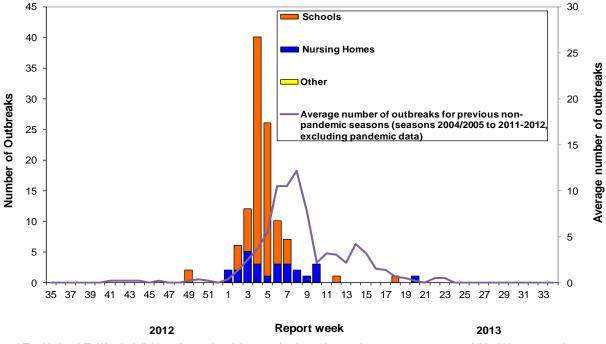
<u>Table 2:</u> ILI activity/outbreaks in New Brunswick nursing homes and schools for the reporting week, current and previous seasons.

| | Ju | Reporting period: un./16/2013–Jun./29/201 | Cumulative # of | Cumulative # of outbreaks | | |
|----------|---|--|--|-------------------------------|---------------------|--|
| | Lab-confirmed outbreaks in Nursing Homes* | Schools reporting ILI outbreaks** | Lab-confirmed outbreaks in Other Settings* | outbreaks season 2012-2013 | season 2011-2012 | |
| Region 1 | 0 out of 13 | 0 out of 74 | 0 | 15 | 4 | |
| Region 2 | 0 out of 15 | 0 out of 81 | 0 | 38 | 6 | |
| Region 3 | 0 out of 14 | 0 out of 95 | 0 | 20 | 8 | |
| Region 4 | 0 out of 6 | 0 out of 22 | 0 | 2 | 2 | |
| Region 5 | 0 out of 2 | 0 out of 18 | 0 | 6 | 7 | |
| Region 6 | 0 out of 9 | 0 out of 35 | 0 | 23 | 2 | |
| Region 7 | 0 out of 4 | 0 out of 27 | 0 | 10 | 2 | |
| Total NB | 0 out of 63 | 0 out of 352 | 0 | 114 | 31 | |

*Two or more ILI cases within a seven day period, including at least one laboratory-confirmed case of influenza. Outbreaks are reported in the week when laboratory confirmation is received.

**Schools reporting greater than 10% absenteeism (or absenteeism that is higher (e.g. >5-10%) than expected level as determined by school or Public Health Authority) which is likely due to ILI.

<u>Graph 3</u>: Number of Influenza Outbreaks in Nursing Homes¹ and ILI Outbreaks in Schools² reported to Public Health in New Brunswick, by report week, season 2012/13.



¹ The National FluWatch definition of an outbreak in a nursing home is stated as two or more cases of ILI within a seven-day period, including at least one laboratory confirmed case.
² The National FluWatch definition of an ILI outbreak in a school is stated as absenteeism greater than 10% (or absenteeism that

² The National FluWatch definition of an ILI outbreak in a school is stated as absenteeism greater than 10% (or absenteeism that is higher (e.g.>5-10%) than expected level as determined by school or Public Health Authority) which is likely due to ILI.

<u>National Flu Watch Program</u> - Additional information on influenza activity in Canada and around the world is available on the Public Health Agency of Canada's website at: <u>www.phac-aspc.gc.ca/fluwatch/index.html</u>

Other Links:

 World-http://www.who.int/influenza/surveillance_monitoring/updates/latest_update_GIP_surveillance/en/index.html

 Europe: http://www.euroflu.org/cgi-files/bulletin_v2.cgi and

 http://www.ecdc.europa.eu/en/healthtopics/seasonal_influenza/epidemiological_data/Pages/Weekly_Influenza_Surveillance_Ove

 rview.aspx

 PAHO:http://new.paho.org/hq/index.php?option=com_content&task=blogcategory&id=805&Itemid=569]

 Australia: http://www.health.gov.au/internet/main/publishing.nsf/Content/cda-surveil-ozflu-flucurr.htm]

 New Zealand: [http://www.surv.esr.cri.nz/virology/influenza_weekly_update.php

 Argentina: : http://www.nisal.gov.ar/

 South Africa: http://www.nicd.ac.za/

 US: www.cdc.gov/flu/weekly/

Prepared by the Communicable Disease Control Unit Office of the Chief Medical Officer of Health, Tel: (506) 444-3044