

WEEKLY NEW BRUNSWICK INFLUENZA REPORT

Reporting period: August 2 to August 15 2015 (weeks 31 & 32)

Summary:

In New Brunswick, influenza activity remains at inter-seasonal levels.

New Brunswick:

- There has been no positive influenza detections during weeks 31 & 32.
- The ILI consultation rate was 0.0 consultations per 1,000 patients visits, for both weeks and was within the expected level for this time of year.
- No new influenza or ILI outbreaks were reported during weeks 31 & 32.

Canada:

- Overall, there is little to no influenza activity in Canada; however, in week 32, there were low levels of influenza activity reported in regions of British Columbia and Ontario.
- There was one influenza outbreak in a long-term care facility reported in week 32.
- Rhinovirus was the most commonly detected respiratory virus in weeks 31 & 32.
- As of week 32, 8008 hospitalizations and 604 deaths have been reported from participating regions, which is more than were reported last year at this time (5,442 hospitalizations and 342 deaths).
- 4 laboratory detections of influenza were reported in weeks 31&32 and the percentage of laboratory tests positive for influenza was less than 1%.
- The national ILI consultation rate was 5.1 consultations per 1,000 patients' visits for week 32, which is slightly higher than the expected levels for week 32.
- One new outbreak of influenza was reported in a long-term care facility. To date this season, 1281 outbreaks in LTCFs have been reported. There has been a higher number of reported influenza outbreaks to date this season compared to the same period in previous seasons.
- Antigenic characterization: NML has antigenically characterized 221 H3N2 viruses, 215 of which showed suboptimal match to the vaccine strain, 24 A (H1N1)pdm09 that were a match to the vaccine strain and 926 B viruses, 815 of which were a match to the vaccine strain.

International:

- Globally, influenza activity remained at low levels in the Northern Hemisphere and increased in some countries in the Southern Hemisphere.
- <u>Human infection with Avian Influenza</u>: As of August 20 2015, a total of 678 laboratory-confirmed cases of human infection with an avian influenza A (H7N9) virus were reported in China (as well as in Taiwan, Hong Kong and Malaysia) including 275 deaths. The majority of cases have presented with severe acute illness, rapidly progressing to severe pneumonia. Most human cases have reported a history of exposure to poultry or live bird markets. There is currently no evidence of sustained human-to-human transmission of H7N9.
- Other Respiratory Viruses:
 - <u>MERS-CoV</u>: From September 2012 to August 20 2015, 1,432 laboratory-confirmed cases of MERS-CoV have been reported from 26 countries. All cases have either occurred in the Middle East or have a direct link to a primary case infected in the Middle East. Among the 1,432 cases, 507 were fatal. A recent number of cases have been associated with a hospital outbreak in the Riyad Region. An outbreak in the Republic of Korea and has resulted in 186 cases including 36 deaths. No new cases have been reported in Korea since July 4, 2015. This outbreak represents the largest nosocomial outbreak outside the Middle East.

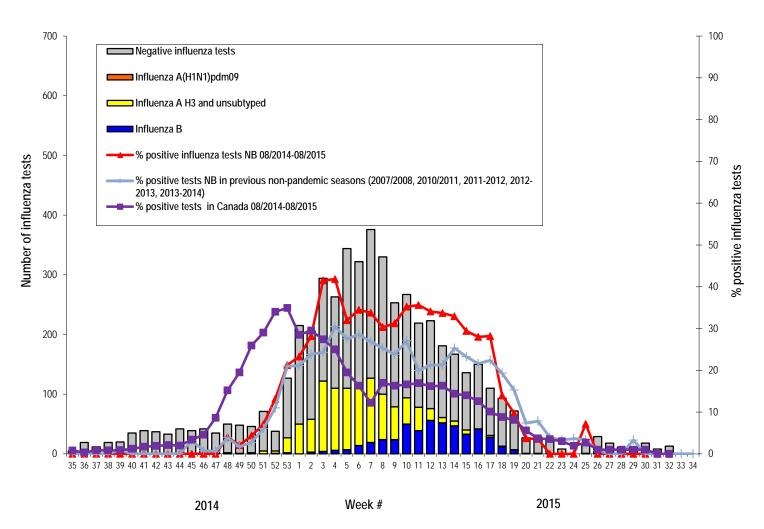
<u>Note:</u> While influenza surveillance continues to be monitored weekly at provincial and national levels, the abbreviated web version will be distributed biweekly during the summer season.

1) Influenza Laboratory Data¹

- Influenza activity remains at inter-seasonal levels.
- No influenza detections were reported during weeks 31 & 32.
- Since the beginning of the season, 1408 positive influenza detections were reported, 283 were A (H3), 655 were A (unsubtyped) and 470 were B viruses.

¹ Surveillance specimens are submitted by recruited New Brunswick Sentinel Practitioner Influenza Network (NB SPIN)practitioners, which are comprised of 8 sites in Emergency Rooms, 2 sites in Family Practice, 2 sites in First Nations communities, 1 site in a Nursing Home, 2 sites in Universities and 8 sites in Community Health Centers. Diagnostic specimens are submitted by physicians in the community/hospital setting. Influenza laboratory data is comprised of results from surveillance and diagnostic specimens. All laboratory specimens are tested using a real-time PCR assay, which is a rapid detection method designed for detection of all known variants of influenza A and B. All laboratory-confirmed cases are reported for the week when laboratory confirmation was received.

<u>Graph 1</u>: Number and percent of positive influenza specimens in New Brunswick by week, up to August 15 2015 (data source: G. Dumont Lab results)



Note: Most of the Influenza A unsubtyped specimens are of the predominant strain.

<u>Table 1</u>: Positive influenza test results by Health Region, in New Brunswick for reporting week, cumulative current and previous seasons. (data source: G. Dumont lab results up to August 15 2015)

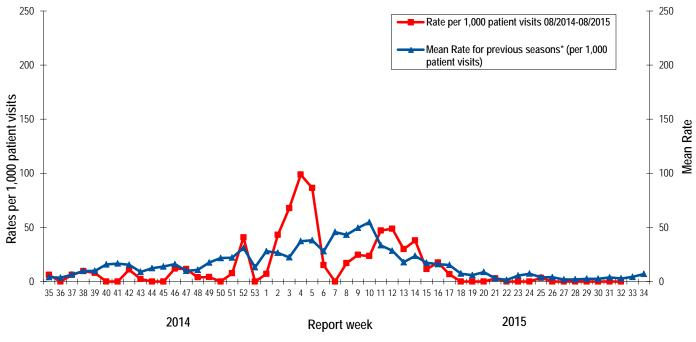
| Region | Reporting period: | | | | | | Cumulative: (2014/2015 season) | | | | Cumulative: (2013/2014 season) | | | | | |
|----------|--------------------------------|-------|-----------------|-----------------------|------------|-------|--------------------------------|-----------------|-----------------------|------------|-----------------------------------|------|-----------------|-----------------------|------------|-------|
| | Aug./02/2015–Aug./15/2015 | | | | | | Aug./24/2014 –Aug./15/2015 | | | | Aug./25/2013 – Aug./23/2014 | | | | | |
| | Activity level ² | А | | | | В | A B | | | | A B | | | | | |
| | | A(H3) | (H1N1) pdm09 | Unsubtyped / Other | A Total | Total | A(H3) | (H1N1) pdm09 | Unsubtyped / Other | A Total | Total | (H3) | (H1N1) pdm09 | Unsubtyped / Other | A Total | Total |
| Region 1 | No activity | 0 | 0 | 0 | 0 | 0 | 88 | 0 | 353 | 441 | 280 | 2 | 205 | 442 | 649 | 39 |
| Region 2 | No activity | 0 | 0 | 0 | 0 | 0 | 19 | 0 | 69 | 88 | 58 | 0 | 86 | 219 | 305 | 2 |
| Region 3 | No activity | 0 | 0 | 0 | 0 | 0 | 19 | 0 | 69 | 88 | 55 | 0 | 41 | 80 | 121 | 4 |
| Region 4 | No activity | 0 | 0 | 0 | 0 | 0 | 56 | 0 | 31 | 87 | 27 | 0 | 52 | 61 | 113 | 49 |
| Region 5 | No activity | 0 | 0 | 0 | 0 | 0 | 8 | 0 | 14 | 22 | 2 | 0 | 10 | 23 | 33 | 6 |
| Region 6 | No activity | 0 | 0 | 0 | 0 | 0 | 81 | 0 | 95 | 176 | 29 | 0 | 42 | 49 | 91 | 25 |
| Region 7 | No activity | 0 | 0 | 0 | 0 | 0 | 12 | 0 | 24 | 36 | 19 | 0 | 4 | 11 | 15 | 3 |
| Total NB | | 0 | 0 | 0 | 0 | 0 | 283 | 0 | 655 | 938 | 470 | 2 | 440 | 885 | 1327 | 128 |

² Influenza activity level definition is available on the PHAC FluWatch website: <u>http://www.phac-aspc.gc.ca/fluwatch/14-15/def14-15-eng.php</u>

2) ILI Consultation Rates³

- During weeks 31 & 32, the ILI consultation rate was 0.0 consultations per 1,000 patients visits, for both weeks, and was within the expected level for this time of year.
- During weeks 31 & 32, the sentinel response rate was 23% and 30%, respectively, for both the FluWatch sentinel physicians and the NB SPIN practitioners.

Graph 2: ILI Consultation Rates in New Brunswick, by report week, season 2014/15 compared to previous seasons*



* The mean rate was based on data from the 1996/97 to 2013/2014 seasons and excludes the Pandemic season (2009-2010).

3) ILI and Laboratory-Confirmed Outbreak Data

<u>Table 2</u>: ILI activity/outbreaks in New Brunswick nursing homes and schools for the reporting week, current and previous seasons.

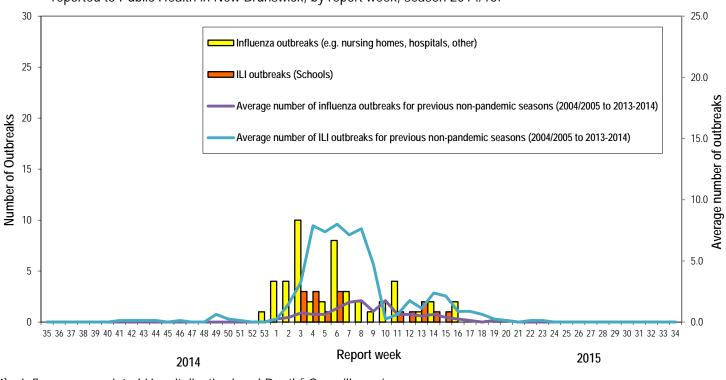
| | Aug. | Reporting period: /02/2015–Aug./15/2015 | Cumulative # of outbreaks | Cumulative # of outbreaks | | |
|----------|--|--|---|------------------------------|---------------------|--|
| | Lab-confirmed outbreaks in Nursing homes | ILI school outbreaks | Lab-confirmed outbreaks in Other settings | season 2014-2015 | season 2013-2014 | |
| Region 1 | 0 out of 13 | 0 out of 74 | 0 | 14 | 3 | |
| Region 2 | 0 out of 15 | 0 out of 81 | 0 | 15 | 2 | |
| Region 3 | 0 out of 14 | 0 out of 95 | 0 | 12 | 4 | |
| Region 4 | 0 out of 6 | 0 out of 22 | 0 | 6 | 1 | |
| Region 5 | 0 out of 2 | 0 out of 18 | 0 | 4 | 0 | |
| Region 6 | 0 out of 9 | 0 out of 35 | 0 | 5 | 3 | |
| Region 7 | 0 out of 4 | 0 out of 27 | 0 | 8 | 2 | |
| Total NB | 0 out of 63 | 0 out of 352 | 0 | 64 | 15 | |

*Two or more ILI cases within a seven day period, including at least one laboratory-confirmed case of influenza. Outbreaks are reported in the week when laboratory confirmation is received.

**Schools reporting greater than 10% absenteeism which is likely due to ILI.

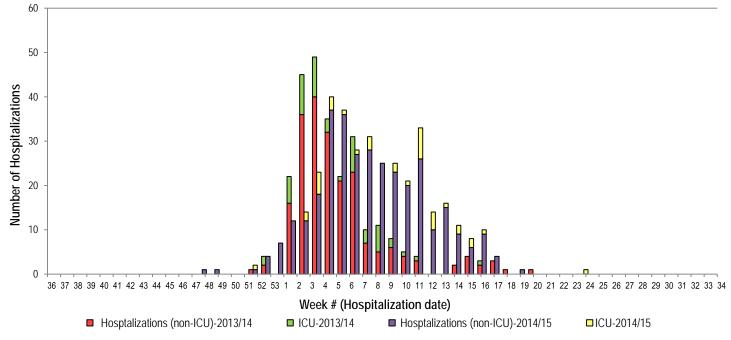
³ A total of 31 practitioner sites (18 FluWatch sentinel physicians and 13 NB SPIN sites) are recruited this season to report the number of ILI patients and total patient consultations one day during a reporting week.

<u>Graph 3</u>: Number of Influenza Outbreaks (nursing homes, hospitals, other)⁴ and ILI Outbreaks (schools)⁵ reported to Public Health in New Brunswick, by report week, season 2014/15.



4) Influenza associated Hospitalization⁴ and Death⁵ Surveillance⁶

<u>Graph 4</u>: Influenza associated Hospitalizations and ICU admissions in New Brunswick, by week of hospitalization for current and past season.*



*Those who had been hospitalized 15 days or more prior to laboratory confirmation date were excluded from the graph ** Twenty-six deaths have been reported so far in season 2014-2015.

⁴ Hospitalizations (including ICU admissions) are influenza associated; they may or may not be due to influenza.

⁵ Deaths are influenza associated; influenza may not be the direct cause of death.

⁶ In early January 2014, the Office of the Chief Medical Officer of Health implemented a new provincial surveillance system in collaboration with the Regional Health Authorities to monitor influenza-associated hospitalizations, intensive care unit admissions and deaths.

<u>National Flu Watch Program</u> - Additional information on influenza activity in Canada and around the world is available on the Public Health Agency of Canada's website at: <u>http://www.phac-aspc.gc.ca/fluwatch/</u>

Other Links:

 World-http://www.who.int/influenza/surveillance_monitoring/updates/latest_update_GIP_surveillance/en/index.html

 Europe:
 http://www.ecdc.europa.eu/en/healthtopics/seasonal_influenza/epidemiological_data/Pages/Weekly_Influenza_Surveillance_Overview.aspx

 PAHO:
 http://new.paho.org/hq/index.php?option=com_content&task=blogcategory&id=805&Itemid=569]

 Australia:
 http://www.health.gov.au/internet/main/publishing.nsf/Content/cda-surveil-ozflu-flucurr.htm]

 New Zealand:
 [http://www.surv.esr.cri.nz/virology/influenza_weekly_update.php]

 Argentina:
 http://www.nisdl.gov.ar/

 South Africa:
 http://www.nicd.ac.za/

 US:
 www.cdc.gov/flu/weekly/

Prepared by the Communicable Disease Control Unit Office of the Chief Medical Officer of Health, Tel: (506) 444-3044