

WEEKLY NEW BRUNSWICK INFLUENZA REPORT

Reporting period: June 18 to July 22 2017 (weeks 25 to 29)

Summary:

In New Brunswick, influenza activity returned to inter-seasonal levels in weeks 25 to 29

New Brunswick:

- There have been 2 positive influenza detections in weeks 25 to 29. To date this season, 1195 influenza detections have been reported, 190 influenza A (H3), 844 influenza A (unsubtyped), 1 influenza A (H1N1)pdm09 and 160 influenza B.
- There has been 1 influenza associated hospitalization during weeks 25 to 29. So far this season, 328 influenza associated hospitalizations were reported with 14 deaths.
- The ILI consultation rate was 0.0 consultations per 1,000 patients visits, for weeks 25, 27 to 29 and 6.1 consultations per 1,000 patients visits, for week 26. ILI rates were within the expected levels for this time of year.
- No new ILI or influenza outbreaks were reported.

Canada:

- Influenza activity is at inter-seasonal levels across the country, with a few regions reporting sporadic or localized activity.
- In weeks 25-29, influenza A and B viruses circulated at inter-seasonal levels in Canada. The majority of subtyped influenza A viruses were A(H3N2).
- Updates from the National Influenza Surveillance will only be available on a monthly basis during the summer months.

International:

Seasonal influenza:

• In the temperate zone of the southern hemisphere, high levels of influenza activity continued to be reported. A few countries in Central America, the Caribbean and South East Asia also reported increased influenza activity. Influenza activity in the temperate zone of the northern hemisphere was reported at low levels. Worldwide, influenza A(H3N2) and B viruses co-circulated.

Emerging Respiratory Viruses:

- MERS CoV:
 - o WHO: http://www.who.int/csr/disease/coronavirus_infections/en/
 - o CDC: <u>http://www.cdc.gov/coronavirus/mers/</u>

<u>Avian Influenza</u>:

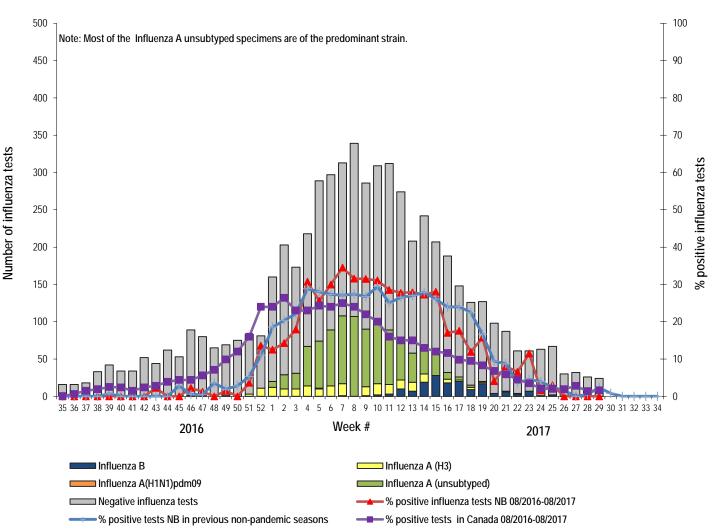
o WHO: www.who.int/csr/disease/avian_influenza/en/index.html

Note: While influenza surveillance continues to be monitored weekly at provincial and national levels, the full length version of this report as well as the abbreviated web version will be distributed biweekly during the month of June and monthly during the months of July and August.

1) Influenza Laboratory Data¹

- Influenza activity returned to inter-seasonal levels in weeks 25 to 29.
- Two influenza detections were reported during weeks 25 to 29.
- Since the beginning of the season, 1195 influenza detections were reported, 190 influenza A (H3), 844 influenza A (unsubtyped), 1 influenza A (H1N1)pdm09 and 160 influenza B.

¹ Surveillance specimens are submitted by recruited New Brunswick Sentinel Practitioner Influenza Network (NB SPIN) practitioners, which are comprised of sites in Emergency Rooms, in Family Practice, in First Nations communities, in Nursing Home, in Universities and in Community Health Centers. Diagnostic specimens are submitted by physicians in the community/hospital setting. Influenza laboratory data is comprised of results from surveillance and diagnostic specimens. All laboratory specimens are tested using a real-time PCR assay, which is a rapid detection method designed for detection of all known variants of influenza A and B. All laboratory-confirmed cases are reported for the week when laboratory confirmation was received.



<u>Graph 1</u>: Number and percent of positive influenza specimens in New Brunswick by week, up to July 22 2017 (data source: G. Dumont Lab results)

<u>Table 1</u>: Positive influenza test results by Health Region, in New Brunswick for reporting week, cumulative current and previous seasons. (data source: G. Dumont lab results up to July 22 2017)

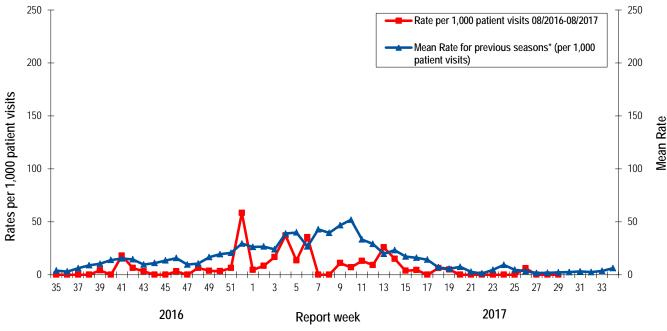
Zone	Reporting period: June/18/2017–July/22/2017						Cumulative: (2016/2017 season)				Cumulative: (2015/2016 season)					
							Aug./28/2016 –July/22/2017				Aug./30/2015 – Aug./27/2016					
	Activity level ²	А				В	A B				A B					
		A(H3)	(H1N1) pdm09	Unsubtyped / Other	A Total	Total	A(H3)	(H1N1) pdm09	Unsubtyped / Other	A Total	Total	(H3)	(H1N1) pdm09	Unsubtyped / Other	A Total	Total
Zone 1	Sporadic activity	0	0	0	0	2	76	0	502	578	90	3	40	576	619	113
Zone 2	No activity	0	0	0	0	0	21	1	77	99	8	0	9	131	140	7
Zone 3	No activity	0	0	0	0	0	25	0	116	141	23	0	9	57	66	13
Zone 4	No activity	0	0	0	0	0	18	0	32	50	6	0	11	86	97	8
Zone 5	No activity	0	0	0	0	0	2	0	3	5	6	0	4	9	13	3
Zone 6	No activity	0	0	0	0	0	27	0	62	89	11	3	18	79	100	5
Zone 7	No activity	0	0	0	0	0	21	0	52	73	16	0	6	22	28	8
Tota	INB	0	0	0	0	2	190	1	844	1035	160	6	97	960	1063	157

² Influenza activity level definition is available on the PHAC FluWatch website: <u>http://healthycanadians.gc.ca/diseases-conditions-maladies-affections/disease-maladie/flu-grippe/surveillance/season-definitions-saison-eng.php</u>

2) ILI Consultation Rates³

- During weeks 25, 27 to 29, the ILI consultation rate was 0.0 consultations per 1,000 patients visits, and for week 26, the ILI rate was 6.1 consultations per 1,000 patients visits. ILI rates were within the expected levels for this time of year.
- During weeks 25 to 29, the sentinel response rate was between 15% and 26%, for both the FluWatch sentinel physicians and the NB SPIN practitioners.

Graph 2: ILI Consultation Rates in New Brunswick, by report week, season 2016/17 compared to previous seasons*



* The mean rate was based on data from the 1996/97 to 2015/2016 seasons and excludes the Pandemic season (2009/10).

3) ILI and Laboratory-Confirmed Outbreak Data

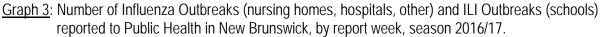
<u>Table 2</u>: ILI activity/outbreaks in New Brunswick nursing homes and schools for the reporting week, current and previous seasons.

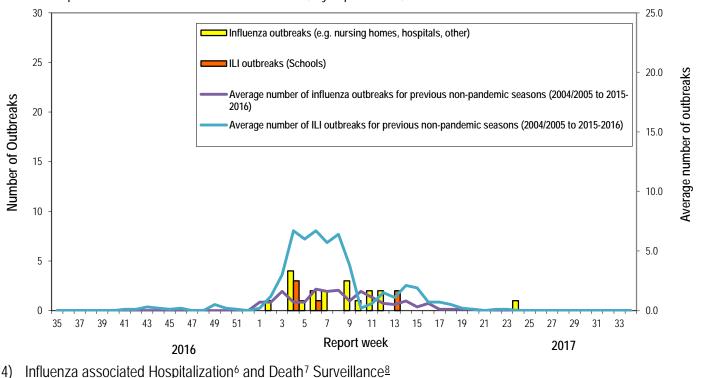
	June	Reporting period: /18/2017–July/22/2017	Cumulative # of outbreaks	Cumulative # of outbreaks		
	Lab-confirmed outbreaks in Nursing homes ⁴	ILI school outbreaks ⁵	Lab-confirmed outbreaks in Other settings⁴	season 2016-2017	season 2015-2016	
Zone 1	0 out of 13	0 out of 74	0	3	6	
Zone 2	0 out of 16	0 out of 81	0	5	4	
Zone 3	0 out of 14	0 out of 95	0	14	1	
Zone 4	0 out of 6	0 out of 22	0	0	0	
Zone 5	0 out of 2	0 out of 18	0	1	0	
Zone 6	0 out of 9	0 out of 35	0	0	3	
Zone 7	0 out of 4	0 out of 27	0	2	5	
Total NB	0 out of 64	0 out of 352	0	25	19	

³ A total of 28 practitioner sites (16 FluWatch sentinel physicians and 12 NB SPIN sites) are recruited this season to report the number of ILI patients and total patient consultations one day during a reporting week.

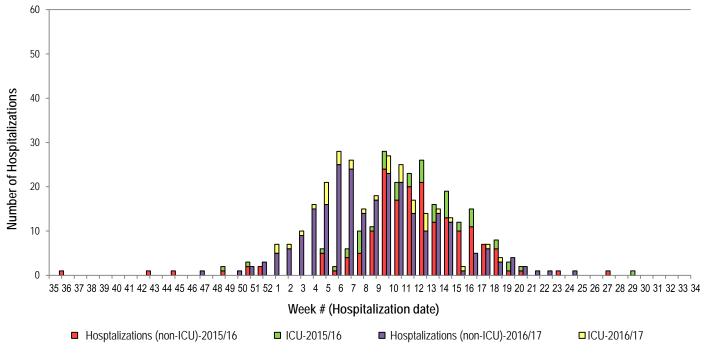
⁴ Two or more ILI cases within a seven day period, including at least one laboratory-confirmed case of influenza. Outbreaks are reported in the week when laboratory confirmation is received.

⁵ Schools reporting greater than 10% absenteeism which is likely due to ILI.





<u>Graph 4</u>: Influenza associated Hospitalizations and ICU admissions in New Brunswick, by week of hospitalization for current and past season.*



*Those who had been hospitalized 15 days or more prior to laboratory confirmation date were excluded from the graph ** Fourteen deaths have been reported so far in season 2016-2017.

⁶ Hospitalizations (including ICU admissions) are influenza associated; they may or may not be due to influenza.

⁷ Deaths are influenza associated; influenza may not be the direct cause of death.

⁸ In early January 2014, the Office of the Chief Medical Officer of Health implemented a new provincial surveillance system in collaboration with the Regional Health Authorities to monitor influenza-associated hospitalizations, intensive care unit admissions and deaths.

<u>National Flu Watch Program</u> - Additional information on influenza activity in Canada and around the world is available on the Public Health Agency of Canada's website at: <u>http://www.phac-aspc.gc.ca/fluwatch/</u>

Other Links:

 World-http://www.who.int/influenza/surveillance_monitoring/updates/latest_update_GIP_surveillance/en/index.html

 Europe:
 http://www.ecdc.europa.eu/en/healthtopics/seasonal_influenza/epidemiological_data/Pages/Weekly_Influenza_Surveillance_Overview.aspx

 PAHO:
 http://new.paho.org/hq/index.php?option=com_content&task=blogcategory&id=805&Itemid=569]

 Australia:
 http://www.health.gov.au/internet/main/publishing.nsf/Content/cda-surveil-ozflu-flucurr.htm]

 New Zealand:
 [http://www.surv.esr.cri.nz/virology/influenza_weekly_update.php

 Argentina:
 http://www.nisdl.gov.ar/

 South Africa:
 http://www.nicd.ac.za/

 US:
 www.cdc.gov/flu/weekly/

Prepared by the Communicable Disease Control Unit Office of the Chief Medical Officer of Health, Tel: (506) 444-3044